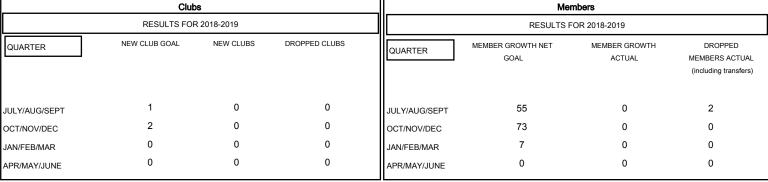


## MONTHLY MEMBERSHIP PROGRESS REPORT

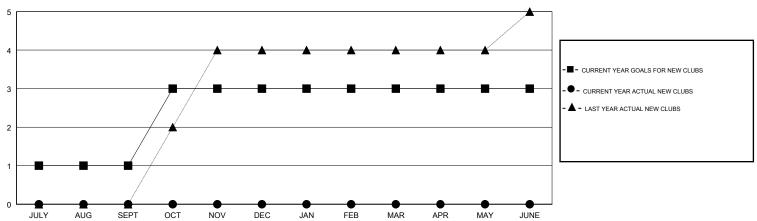
District 310 E

Results as of: 07/31/2018

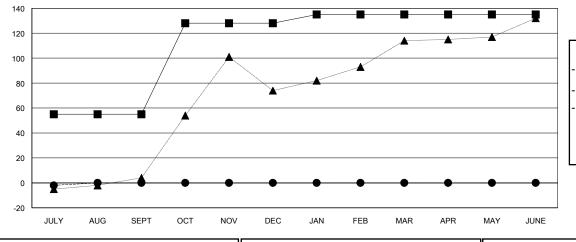
## GMT: OPEN **LOCATION THAILAND GMT CA** Clubs Members



## GOALS AND ACTUAL NEW CLUBS CUMULATIVE



## GOALS AND ACTUAL MEMBERS CUMULATIVE



■ ■ MEMBER GROWTH NET GOAL	
MEMBER GROWTH ACTUAL	
▲ - LAST YEAR MEMBERSHIP ACTUAL	

680 (44.77%) 839 (55.23%)

DROPPED CLUBS: 0	
DROPPED MEMBERS	
DECEASED	0
CLUB CANCELLED	0
OTHER	2
TOTAL	2

0 CLUBS OF 58 ADDED 1 OR MORE	GENDER DISTRIBUTION	
NEW MEMBERS	MALE FEMALE	680 (44.77% 839 (55.23%
	Women Percentaç	ge Fiscal Year Goal: 60%

	TOTAL FAMILY UNIT MEMBERS	103
	FAMILY MEMBERS PAYING HALF DUES	58